M12/5/MATME/SP1/ENG/TZ1/XX/M



International Baccalaureate[®] Baccalauréat International Bachillerato Internacional

MARKSCHEME

May 2012

MATHEMATICS

Standard Level

Paper 1

16 pages

This markscheme is **confidential** and for the exclusive use of examiners in this examination session.

It is the property of the International Baccalaureate and must **not** be reproduced or distributed to any other person without the authorization of IB Cardiff.

Instructions to Examiners

Abbreviations

- *M* Marks awarded for attempting to use a correct **Method**; working must be seen.
- (M) Marks awarded for Method; may be implied by correct subsequent working.
- *A* Marks awarded for an **Answer** or for **Accuracy**; often dependent on preceding *M* marks.
- (A) Marks awarded for an Answer or for Accuracy; may be implied by correct subsequent working.
- *R* Marks awarded for clear **Reasoning**.
- *N* Marks awarded for **correct** answers if **no** working shown.
- AG Answer given in the question and so no marks are awarded.

Using the markscheme

1 General

Mark according to scoris instructions and the document "Mathematics SL: WA Guidance for e-marking May 2012". It is essential that you read this document before you start marking. In particular, please note the following.

Marks must be recorded using the annotation stamps. Please check that you are entering marks for the right question.

- If a part is **completely correct**, (and gains all the "must be seen" marks), use the ticks with numbers to stamp full marks.
- If a part is completely wrong, stamp A0 by the final answer.
- If a part gains anything else, it **must** be recorded using **all** the annotations.

All the marks will be added and recorded by scoris.

2 Method and Answer/Accuracy marks

- Do **not** automatically award full marks for a correct answer; all working **must** be checked, and marks awarded according to the markscheme.
- It is generally not possible to award *M0* followed by *A1*, as *A* mark(s) depend on the preceding *M* mark(s), if any. An exception to this rule is when work for *M1* is missing, as opposed to incorrect (see point 4).
- Where *M* and *A* marks are noted on the same line, *e.g. MIA1*, this usually means *M1* for an **attempt** to use an appropriate method (*e.g.* substitution into a formula) and *A1* for using the **correct** values.
- Where there are two or more *A* marks on the same line, they may be awarded independently; so if the first value is incorrect, but the next two are correct, award *A0A1A1*.
- Where the markscheme specifies (M2), N3, etc., do not split the marks, unless there is a note.
- Once a correct answer to a question or part-question is seen, ignore further working.

3 N marks

If no working shown, award N marks for correct answers. In this case, ignore mark breakdown (M, A, R).

- Do **not** award a mixture of *N* and other marks.
- There may be fewer N marks available than the total of M, A and R marks; this is deliberate as it penalizes candidates for not following the instruction to show their working.
- There may not be a direct relationship between the *N* marks and the implied marks. There are times when all the marks are implied, but the *N* marks are not the full marks: this indicates that we want to see some of the working, without specifying what.
- For consistency within the markscheme, *N* marks are noted for every part, even when these match the mark breakdown.
- If a candidate has incorrect working, which somehow results in a correct answer, do **not** award the *N* marks for this correct answer. However, if the candidate has indicated (usually by crossing out) that the working is to be ignored, award the *N* marks for the correct answer.

4 Implied and must be seen marks

Implied marks appear in brackets e.g. (M1).

- Implied marks can only be awarded if **correct** work is seen or if implied in subsequent working (a correct answer does not necessarily mean that the implied marks are all awarded). There are questions where some working is required, but as it is accepted that not everyone will write the same steps, all the marks are implied, but the N marks are not the full marks for the question.
- Normally the correct work is seen or implied in the next line.
- Where there is an (*M1*) followed by *A1* for each correct answer, if no working shown, one correct answer is sufficient evidence to award the (*M1*).

Must be seen marks appear without brackets e.g. M1.

- Must be seen marks can only be awarded if **correct** work is seen.
- If a must be seen mark is not awarded because work is missing (as opposed to *M0* or *A0* for incorrect work) all subsequent marks may be awarded if appropriate.

5 Follow through marks (only applied after an error is made)

Follow through (FT) marks are awarded where an incorrect answer from one part of a question is used correctly in subsequent part(s) or subpart(s). Usually, to award FT marks, there must be working present and not just a final answer based on an incorrect answer to a previous part. However, if the only marks awarded in a subpart are for the answer (i.e. there is no working expected), then FT marks should be awarded if appropriate. Examiners are expected to check student work in order to award FT marks where appropriate.

- Within a question part, once an **error** is made, no further *A* marks can be awarded for work which uses the error, but *M* marks may be awarded if appropriate. (However, as noted above, if an *A* mark is not awarded because work is missing, all subsequent marks may be awarded if appropriate)
- Exceptions to this rule will be explicitly noted on the markscheme.
- If the question becomes much simpler because of an error then use discretion to award fewer *FT* marks.
- If the error leads to an inappropriate value (*e.g.* probability greater than 1, use of r > 1 for the sum of an infinite GP, $\sin \theta = 1.5$, non integer value where integer required), do not award the mark(s) for the final answer(s).

- The markscheme may use the word "their" in a description, to indicate that candidates may be using an incorrect value.
- If a candidate makes an error in one part, but gets the correct answer(s) to subsequent part(s), award marks as appropriate, unless the question says hence. It is often possible to use a different approach in subsequent parts that does not depend on the answer to previous parts.
- In a "show that" question, if an error leads to not showing the required answer, there is a 1 mark penalty. Note that if the error occurs within the same subpart, the *FT* rules may result in further loss of marks.
- Where there are anticipated common errors, the *FT* answers are often noted on the markscheme, to help examiners. It should be stressed that these are not the only *FT* answers accepted.

6 Mis-read

If a candidate incorrectly copies information from the question, this is a mis-read (**MR**). Apply a **MR** penalty of 1 mark to that question. Award the marks as usual and then stamp **MR** against the answer. Scoris will automatically deduct 1 mark from the question total. A candidate should be penalized only once for a particular mis-read. Do not stamp **MR** again for that question, unless the candidate makes another mis-read.

- If the question becomes much simpler because of the *MR*, then use discretion to award fewer marks.
- If the *MR* leads to an inappropriate value (*e.g.* probability greater than 1, use of r > 1 for the sum of an infinite GP, $\sin \theta = 1.5$, non integer value where integer required), do not award the mark(s) for the final answer(s).
- Miscopying of candidates' own work does **not** constitute a misread, it is an error.

7 Discretionary marks (d)

An examiner uses discretion to award a mark on the rare occasions when the markscheme does not cover the work seen. In such cases the annotation DM should be used and a brief **note** written next to the mark explaining this decision.

8 Alternative methods

Candidates will sometimes use methods other than those in the markscheme. Unless the question specifies a method, other correct methods should be marked in line with the markscheme. If in doubt, contact your team leader for advice.

- Alternative methods for complete questions are indicated by METHOD 1, METHOD 2, etc.
- Alternative solutions for part-questions are indicated by **EITHER** ... **OR**.
- Where possible, alignment will also be used to assist examiners in identifying where these alternatives start and finish.

9 Alternative forms

Unless the question specifies otherwise, *accept* equivalent forms.

- As this is an international examination, accept all alternative forms of **notation**.
- In the markscheme, equivalent **numerical** and **algebraic** forms will generally be written in brackets immediately following the answer.
- In the markscheme, **simplified** answers, (which candidates often do not write in examinations), will generally appear in brackets. Marks should be awarded for either the form preceding the bracket or the form in brackets (if it is seen).

-6- M12/5/MATME/SP1/ENG/TZ1/XX/M

10 Accuracy of Answers

If the level of accuracy is specified in the question, a mark will be allocated for giving the answer to the required accuracy. When this is not specified in the question, all numerical answers should be given exactly or correct to three significant figures

Candidates should NO LONGER be penalized for an accuracy error (AP). Examiners should award marks according to the rules given in these instructions and the markscheme. Accuracy is not the same as correctness – an incorrect value does not achieve relevant A marks. It is only final answers which may lose marks for accuracy errors, not intermediate values. Please check work carefully for FT. Further information on which answers are accepted is given in a separate booklet, along with examples. It is essential that you read this carefully, as there are a number of changes.

Do not accept unfinished numerical answers such as 3/0.1 (unless otherwise stated). As a rule, numerical answers with more than one part (such as fractions) should be given using integers (*e.g.* 6/8). Calculations which lead to integers should be completed, with the exception of fractions which are not whole numbers.

11 Calculators

No calculator is allowed. The use of any calculator on paper 1 is malpractice, and will result in no grade awarded. If you see work that suggests a candidate has used any calculator, please follow the procedures for malpractice. Examples: finding an angle, given a trig ratio of 0.4235.

12 Style

The markscheme aims to present answers using good communication, e.g. if the question asks to find the value of k, the markscheme will say k = 3, but the marks will be for the correct value 3 – there is usually no need for the "k =". In these cases, it is also usually acceptable to have another variable, as long as there is no ambiguity in the question, e.g. if the question asks to find the value of p and of q, then the student answer needs to be clear. Generally, the only situation where the full answer is required is in a question which asks for equations – in this case the markscheme will say "must be an equation".

The markscheme often uses words to describe what the marks are for, followed by examples, using the e.g. notation. These examples are not exhaustive, and examiners should check what candidates have written, to see if they satisfy the description. Where these marks are M marks, the examples may include ones using poor notation, to indicate what is acceptable.

13 Candidate work

If a candidate has drawn a line through work on their examination script, or in some other way crossed out their work, do not award any marks for that work.

-7- M12/5/MATME/SP1/ENG/TZ1/XX/M

SECTION A

1.	(a)	evidence of valid approach <i>e.g.</i> $92+52$, line on graph at $x=31$	(M1)	
		<i>p</i> = 144	A1	N2 [2 marks]
	(b)	(i) evidence of valid approach <i>e.g.</i> line on graph, 0.8×160 , using complement	(M1)	
		= 29.5	A1	N2
		(ii) $Q_1 = 23; Q_3 = 29$ IQR = 6 (accept any notation that suggests an interval)	(A1)(A1) A1	N3
				[5 marks]
			Tota	ıl [7 marks]
2.	(a)	m = 2, n = 3	AIAI	N2 [2 marks]
	(b)	attempt to multiply elements	(M1)	
		$\boldsymbol{AB} = \begin{pmatrix} -2 & 0 & -6 \\ -2 & 9 & 3 \end{pmatrix}$	A2	N3
				[3 marks]
	(c)	<i>p</i> = 3	A1	N1 [1 mark]
			Tota	ıl [6 marks]

https://xtremepape.rs/

3.	(a)	f'(x	$x) = 6e^{6x}$	A1	N1 [1 mark]
	(b)	(i)	evidence of valid approach <i>e.g.</i> $f'(0)$, $6e^{6\times 0}$	(M1)	
			correct manipulation <i>e.g.</i> $6e^0$, 6×1	A1	
			m = 6	AG	NO
		(ii)	evidence of finding $f(0)$ e.g. $y = e^{6(0)}$	(M1)	
			<i>b</i> = 1	A1	N2 [4 marks]
	(c)	<i>y</i> =	6x + 1	A1	N1 [1 mark]
				Total	[6 marks]
4.	(a)	t = 0).3	A1	N1 [1 mark]
	(b)	(i)	correct values <i>e.g.</i> 0.3+0.6-0.7; 0.9-0.7	A1	
			r = 0.2	AG	N0
		(ii)	q = 0.1, s = 0.4	AIAI	N2 [3 marks]
	(c)	(i)	0.4	AI	NI
		(ii)	$\mathbf{P}(A B') = \frac{1}{4}$	A2	N2
					[3 marks]

Total [7 marks]

5.	(a)	evidence of valid approach e.g. $\frac{\max y \text{ value} - \min y \text{ value}}{2}$, distance from $y = -1$	(M1)	
		<i>a</i> = 3	Al	N2 [2 marks]
	(b)	(i) evidence of valid approach <i>e.g.</i> finding difference in <i>x</i> -coordinates, $\frac{\pi}{2}$	(M1)	
		evidence of doubling e.g. $2 \times \left(\frac{\pi}{2}\right)$	A1	
		period = π	AG	N0
		(ii) evidence of valid approach $e.g. b = \frac{2\pi}{\pi}$	(M1)	
		<i>b</i> = 2	A1	N2 [4 marks]
	(c)	$c = \frac{\pi}{4}$	A1	N1 [1 mark]
			Tota	ıl [7 marks]
6.	corre	ect integration, $2 \times \frac{1}{2} \ln(2x+5)$	A1A1	

Note: Award A1 for $2 \times \frac{1}{2}$ (=1) and A1 for $\ln(2x+5)$.evidence of substituting limits into integrated function and subtractinge.g. $\ln(2 \times 5 + 5) - \ln(2 \times 0 + 5)$ correct substitutione.g. $\ln 15 - \ln 5$

correct working (A1)
e.g.
$$\ln \frac{15}{5}$$
, $\ln 3$

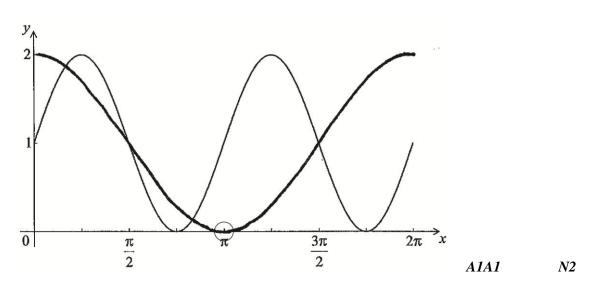
[6 marks]

-10- M12/5/MATME/SP1/ENG/TZ1/XX/M

7.	(a)	attempt to expand e.g. $(\sin x + \cos x)(\sin x + \cos x)$; at least 3 terms	(M1)	
		correct expansion e.g. $\sin^2 x + 2\sin x \cos x + \cos^2 x$	A1	
		$f(x) = 1 + \sin 2x$	AG	N0 [2 marks]

(b)

(c) $p=2, k=-\frac{\pi}{2}$



Note: Award A1 for correct sinusoidal shape with period 2π and range [0, 2], A1 for minimum in circle.

[2 marks]

A1A1 N2

[2 marks]

Total [6 marks]

SECTION B

(a) (i) evidence of correct approach

$$e.g. \ \overrightarrow{PQ} = \overrightarrow{OQ} - \overrightarrow{OP}, Q - P$$

 $\overrightarrow{PQ} = \begin{pmatrix} 1\\ -2\\ 2 \end{pmatrix}$

(ii) any correct equation in the form $\mathbf{r} = \mathbf{a} + t\mathbf{b}$

where \mathbf{a} is either \overrightarrow{OP} or \overrightarrow{OQ} and \mathbf{b} is a scalar multiple of \overrightarrow{PQ}
 $e.g. \ \mathbf{r} = \begin{pmatrix} -1\\ 6\\ -1 \end{pmatrix} + t\begin{pmatrix} 1\\ -2\\ 2 \end{pmatrix}, \mathbf{r} = \begin{pmatrix} t\\ 4-2t\\ 1+2t \end{pmatrix}, \mathbf{r} = 4\mathbf{j} + \mathbf{k} + t(\mathbf{i} - 2\mathbf{j} + 2\mathbf{k})$

[3 marks]
(b) choosing a correct direction vector for L_2

(A1)
 $e.g. \ \begin{pmatrix} 3\\ 0\\ -4 \end{pmatrix}$

finding scalar products and magnitudes
scalar product = 1(3) - 2(0) + 2(-4) (z - 5)
magnitudes $= \sqrt{1^2 + (-2)^2 + 2^2} (= 3), \sqrt{3^2 + 0^2 + (-4)^2} (= 5)$
substitution into formula
 $e.g. \ \cos\theta = -\frac{1}{3}$

A2

N5

[7 marks]

continued ...

8.

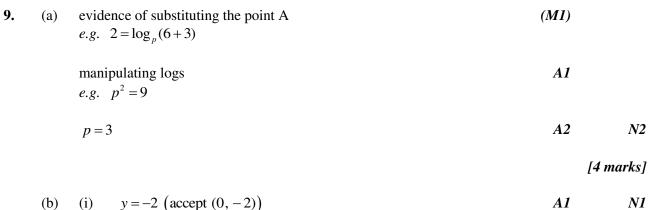
Question 8 continued

(c)	evidence of valid approach <i>e.g.</i> equating lines, $L_1 = L_2$	(M1)
	EITHER one correct equation in one variable <i>e.g.</i> $6-2t=2$	A2
	OR two correct equations in two variables <i>e.g.</i> $2t + 4s = 0, t - 3s = 5$	AIAI
	THEN attempt to solve	(M1)
	one correct parameter <i>e.g.</i> $t = 2, s = -1$	A1
	correct substitution of either parameter <i>e.g.</i> $\mathbf{r} = \begin{pmatrix} 4 \\ 2 \\ -1 \end{pmatrix} + (-1) \begin{pmatrix} 3 \\ 0 \\ -4 \end{pmatrix}, \mathbf{r} = \begin{pmatrix} -1 \\ 6 \\ -1 \end{pmatrix} + (2) \begin{pmatrix} 1 \\ -2 \\ 2 \end{pmatrix}$	(A1)

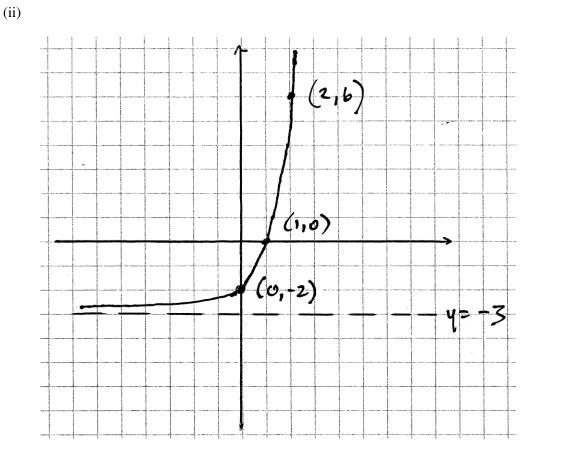
coordinates R(1, 2, 3)

A1 N3 [7 marks]

Total [17 marks]



(b) (i)
$$y = -2 (accept (0, -2))$$



A1A1A1A1 N4

Note:	Award A1 for asymptote at $y = -3$,
	A1 for an increasing function that is concave up,
	A1 for a positive x-intercept and a negative y-intercept,
	A1 for passing through the point $(2, 6)$.
	AI for passing unough the point (2, 0).

[5 marks]

continued ...

Question 9 continued

(c)	METHOD 1		
	recognizing that $g = f^{-1}$	(R1)	
	evidence of valid approach <i>e.g.</i> switching <i>x</i> and <i>y</i> (seen anywhere), solving for <i>x</i>	(M1)	
	correct manipulation e.g. $3^x = y + 3$	(A1)	
	$g(x)=3^x-3$	A1	N3 [4 marks]
	METHOD 2		
	recognizing that $g(x) = a^x + b$	(R1)	
	identifying vertical translation e.g. graph shifted down 3 units, $f(x) - 3$	(A1)	
	evidence of valid approach <i>e.g.</i> substituting point to identify the base	(MI)	
	$g(x)=3^x-3$	A1	N3 [4 marks]
		Total	[13 marks]

(a) $s'(t) = 1 - 2\cos 2t$ All	A2	N3
Note: Award AI for 1, $A2$ for $-2\cos 2t$.		
		[3 marks]
(b) evidence of valid approach <i>e.g.</i> setting $s'(t) = 0$	<i>A1</i>)	
correct working e.g. $2\cos 2t = 1$, $\cos 2t = \frac{1}{2}$	A1	
$2t = \frac{\pi}{3}, \frac{5\pi}{3}, \dots$ (2)	41)	
$t = \frac{5\pi}{6}$	A1	N3
		[4 marks]
(c) evidence of valid approach (A e.g. choosing a value in the interval $\frac{\pi}{6} < t < \frac{5\pi}{6}$	<i>M1)</i>	
	A1	
$e.g. s'\left(\frac{\pi}{2}\right) = 1 - 2\cos\pi$		
$s'\left(\frac{\pi}{2}\right) = 3$	A1	
s'(t) > 0	AG	N0 [3 marks]

continued ...

Question 10 continued

(d) evidence of approach using *s* or integral of *s' e.g.* $\int s'(t) dt$; $s\left(\frac{5\pi}{6}\right)$, $s\left(\frac{\pi}{6}\right)$; $[t - \sin 2t] \frac{\frac{5\pi}{6}}{\frac{\pi}{6}}$ (M1)

substituting values and subtracting

$$e.g. \quad s\left(\frac{5\pi}{6}\right) - s\left(\frac{\pi}{6}\right), \\ \left(\frac{\pi}{6} - \frac{\sqrt{3}}{2}\right) - \left(\frac{5\pi}{6} - \left(-\frac{\sqrt{3}}{2}\right)\right)$$

correct substitution

e.g.
$$\frac{5\pi}{6} - \sin\frac{5\pi}{3} - \left[\frac{\pi}{6} - \sin\frac{\pi}{3}\right], \left(\frac{5\pi}{6} - \left(-\frac{\sqrt{3}}{2}\right)\right) - \left(\frac{\pi}{6} - \frac{\sqrt{3}}{2}\right)$$

distance is
$$\frac{2\pi}{3} + \sqrt{3}$$
 AIAI N3
Note: Award AI for $\frac{2\pi}{3}$, AI for $\sqrt{3}$.

[5 marks]

Total [15 marks]

(M1)

A1